Implementation Status & Results Report

Second Lao Environment & Social Project (formerly Protected Area and Wildlife Project) (P128393)

Second Lao Environment & Social Project (formerly Protected Area and Wildlife Project) (P128393)

EAST ASIA AND PACIFIC | Lao People's Democratic Republic | Environment, Natural Resources & the Blue Economy Global Practice | IBRD/IDA | Investment Project Financing | FY 2014 | Seq No: 19 | ARCHIVED on 27-Feb-2023 | ISR54830 |

Implementing Agencies: Environment Protection Fund, Lao People's Democratic Republic

Key Dates

Key Project Dates

Bank Approval Date: 02-Apr-2014 Effectiveness Date: 04-Jul-2014

Planned Mid Term Review Date: 31-Dec-2017 Actual Mid-Term Review Date: 20-Mar-2017

Original Closing Date: 30-Jun-2021 Revised Closing Date: 30-Jun-2023

Project Development Objectives

Project Development Objective (from Project Appraisal Document)

To strengthen the management systems for national protected areas conservation and for enforcement of wildlife laws

Has the Project Development Objective been changed since Board Approval of the Project Objective?

Yes

Board Approved Revised Project Development Objective (If project is formally restructured)

The objective of the Project is to help strengthen selected environmental protection management systems, specifically for protected areas conservation, enforcement of wildlife laws and environmental assessment management.

Components Tabl

Name

Institution Development and Capacity Building:(Cost \$17.40 M)

Management of Wildlife and Protected Areas:(Cost \$17.60 M)

Project Administration and EPF Capacity Building:(Cost \$6.83 M)

Overall Ratings

Name	Previous Rating	Current Rating
Progress towards achievement of PDO	□ Moderately Satisfactory	□Moderately Satisfactory
Overall Implementation Progress (IP)	□Moderately Satisfactory	□ Moderately Satisfactory
Overall Risk Rating	□Moderate	□Moderate

Implementation Status and Key Decisions

The project has achieved most of its key outcome targets on strengthening systems for environmental management, protected areas conservation, and wildlife law enforcement, including human and institutional capacity at all levels. Management Effectiveness Tracking Tool scores have increased in 11 protected areas covering 1,297,000 hectares. The functional capacity index scores of the Environment Protection Fund (EPF) and line agencies implementing the project have also increased. Environmental compliance monitoring reports and environmental and pollution reports

2/27/2023 Page 1 of 13

are publicly disclosed on relevant government websites. Five-year provincial or sectoral development plans that include environmental planning and green growth indicators, monitoring, and assessment were developed. However, the project has fallen short of the indicator on wildlife law enforcement (trafficking cases involving CITES 1 listed species that are referred for prosecution) largely due to continuing gaps in coordination among law enforcement agencies. To address these underlying challenges, a tool for Enhancing Collaboration in Lao Wildlife and Forest Law Enforcement Networks has been developed and approved by MAF to continue strengthening interagency coordination for wildlife law enforcement. The closing date for the project was extended to June 30, 2023 to allow completion of a few activities include (1) complete the development of two Strategic Environmental Assessments on the National Green Growth Strategy and the National Power Development Plan by end of May 2023; (2) complete the dissemination and implementation of the recently approved Environmental Impact Assessment Decree and the 'Enhancing Collaboration in Lao Wildlife and Forestry Law Enforcement Networks' guideline by end of May 2023; and (3) complete the revision of the Environmental Protection Law by end of June 2023.

Risks

Systematic Operations Risk-rating Tool

Risk Category	Rating at Approval	Previous Rating	Current Rating
Political and Governance		□Moderate	□Moderate
Macroeconomic		Substantial	Substantial
Sector Strategies and Policies		□Moderate	□Moderate
Technical Design of Project or Program		□Moderate	Moderate
Institutional Capacity for Implementation and Sustainability		□Moderate	□Moderate
Fiduciary		□Moderate	□Moderate
Environment and Social		□Moderate	□Moderate
Stakeholders		□Moderate	□Moderate
Other		□Moderate	□Moderate
Overall		□Moderate	Moderate

Results

PDO Indicators by Objectives / Outcomes

Strengthen capacity on	protected area management			
►Increased score on F	Protected Area Management Effe	ectiveness Tracking Tool (MET	T) (cumulative) (Number, C	custom)
	Baseline	Actual (Previous)	Actual (Current)	End Target
Value	0.00	25.00	25.00	10.00
Date	30-Dec-2016	25-May-2022	08-Dec-2022	30-Jun-2023
Comments:	Khao Kouay: 60 (an 18), NamIn: 40 (an i	ds the end target. ise of 13), NNT: 63 (an increase increase of 24), Phoumued: 33 ncrease of 32), NamMouane: 4 n increase of 30), Phoufueng: 4	3 (an increase of 13), Dong 2 (an increase of 16), Phot	natad: 38 (an increase of

2/27/2023 Page 2 of 13

30-Jun-2023

25-Nov-2021

Date

Second Lao Environment & Social Project (formerly Protected Area and Wildlife Project) (P128393)

The subprojects responsible for this indicator were closed by the end of 2021.

► Wildlife trafficking c (cumulative) (Number	ases involving CITES 1 listed sp , Custom)	ecies that are referred to the na	itional and/or provincial pub	olic prosecutor office
	Baseline	Actual (Previous)	Actual (Current)	End Target
Value	0.00	38.00	38.00	75.00
Date	30-Dec-2016	25-May-2022	08-Dec-2022	30-Jun-2023
Comments:	(involving CITES1 Although the targe enforcement agend	and non-CITES 1 listed species t has not been achieved[PB1] , cies has developed a Lao Wildlirovincial WEN (P-WEN) guidelin	 have been opened for invito address the underlying cafe Enforcement (Lao-WEN) 	auses the relevant law Network Cooperation
	(involving CITES1 Although the targe enforcement agender Framework and Property trafficking cases involving CITE	and non-CITES 1 listed species t has not been achieved[PB1] , cies has developed a Lao Wildli ovincial WEN (P-WEN) guidelin	have been opened for invito address the underlying case the Enforcement (Lao-WEN) es to improve institutional a	restigation. auses the relevant law Network Cooperation and communication gaps.
□Number of wildlife	(involving CITES1 Although the targe enforcement agender Framework and Property trafficking cases involving CITE	and non-CITES 1 listed species t has not been achieved[PB1] , cies has developed a Lao Wildli ovincial WEN (P-WEN) guidelin	have been opened for invito address the underlying case the Enforcement (Lao-WEN) es to improve institutional a	restigation. auses the relevant law Network Cooperation and communication gaps.

Strengthen capacity on environmental and natural resource management

30-Dec-2017

▶5-year provincial or sectoral development plans that include environmental planning, monitoring, assessment, or management components supported by MONRE or MPI (cumulative) (Number, Custom)

	Baseline	Actual (Previous)	Actual (Current)	End Target
Value	0.00	21.00	22.00	20.00
Date	30-Dec-2017	23-Jun-2022	08-Dec-2022	30-Jun-2023
				Willia Section on now the
Comments:	sector or province of The target on integration successfully integration Khammouane, Bok	ns. Green Growth indicators, in to contributes to the country's GG pration of ISP has been met. Since ated into the provincial 5-year places, Bolikhamxay, Luang Namth fully implemented and complete 22.	priorities, have been include the May 2022 mission, 2 an making the total of 7 pro a, Oudomxay and Luang P	ed in the plan. I more ISPs have been ovinces (Xayabouly, trabang)
Comments: □Plans supported b	sector or province of The target on integration integration of the successfully integration of the successfully integration of the successful of the succe	contributes to the country's GG paration of ISP has been met. Since ated into the provincial 5-year place, Bolikhamxay, Luang Namthfully implemented and complete 22.	oriorities, have been includ te the May 2022 mission, 2 an making the total of 7 pro a, Oudomxay and Luang P d. The subprojects respon	ed in the plan. I more ISPs have been ovinces (Xayabouly, trabang) sible for this indicator were

□Plans supported by MONRE departments on ISP and/or SEA (cumulative) (Number, Custom Breakdown)

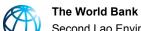
2/27/2023 Page 3 of 13

25-Nov-2021



	Baseline	Actual (Previous)	Actual (Current)	End Target	
Value	0.00	5.00	7.00	7.00	
Date	30-Dec-2017	23-Jun-2022	08-Dec-2022	30-Jun-2023	
□Plans supported b	y MPI or NIER on GG M&E (cum	nulative) (Number, Custom Bre	akdown)		
	Baseline	Actual (Previous)	Actual (Current)	End Target	
Value	0.00	8.00	8.00	5.00	
Date	30-Dec-2017	25-Nov-2021	25-Nov-2021	30-Jun-2023	
	oublished on relevant governmer national pollution inventory (cum		ance monitoring for Categor	y 2 projects, (ii) state of air	
	Baseline	Actual (Previous)	Actual (Current)	End Target	
/alue	0.00	145.00	146.00	87.00	
Date	30-Dec-2017	25-May-2022	08-Dec-2022	30-Jun-2023	
	By the end of 2021, MONRE uploaded 10 Provincial Pollution Inventory Reports which could be found on EPF website and MONRE website. The National Pollution Inventory Report was completed and uploaded to the MONRE website in June 2022 As of May 2022, the cumulative public disclosure for the compliance monitoring reports for Category 2 projects under hydropower, mining and transport is summarized below. The environmental compliance monitoring reports have been uploaded into the MONRE relevant department's website: www.dpcm.monre.gov.la/ (some of them are currently on the EPF website but will be migrated to PCDM/MONRE website once the upgrade is completed) • Hydropower: there are 56 active projects (18 under construction, and 38 under operation). 45 environmental compliance monitoring reports have been disclosed. • Mining: there are 56 active projects (14 under construction, and 42 under operation). 66 environmental compliance monitoring reports have been disclosed. • Road: there are 2 active projects (1 under construction and 1 under operation). 6 environmental compliance monitoring report has been disclosed. Though not counted in the indicator values, MONRE has also made extra effort to disclose the EIAs of investment projects for public comments on www.dnep.monre.gov.la The subprojects responsible for this indicator were closed by June 2022.				
Comments:	department's websi be migrated to PCE	ite: www.dpcm.monre.gov.la/ (DM/MONRE website once the uver: there are 56 active projects ental compliance monitoring refere are 56 active projects (14 unmental compliance monitoring refere are 2 active projects (1 under monitoring report has been of the indicator values, MONIs for public comments on www.	some of them are currently apprade is completed) is (18 under construction, and ports have been disclosed. Under construction, and 42 uppersons have been disclosed or construction and 1 under disclosed. RE has also made extra efforting the street of the	on the EPF website but will d 38 under operation). 45 under operation). ed. operation). 6 environmental	
	department's websi be migrated to PCE	ite: www.dpcm.monre.gov.la/ (DM/MONRE website once the upper: there are 56 active projects ental compliance monitoring reserved are 56 active projects (14 unmental compliance monitoring are are 2 active projects (1 under monitoring report has been of the indicator values, MONF of public comments on www.sponsible for this indicator were	some of them are currently apprade is completed) is (18 under construction, and ports have been disclosed, under construction, and 42 uppreports have been disclosed or construction and 1 under disclosed. RE has also made extra effording and 1 under disclosed. RE closed by June 2022.	on the EPF website but will d 38 under operation). 45 under operation). ed. operation). 6 environmental ort to disclose the EIAs of	
□Compliance monito	department's websi be migrated to PCE	ite: www.dpcm.monre.gov.la/ (DM/MONRE website once the upper: there are 56 active projects ental compliance monitoring reserved are 56 active projects (14 unmental compliance monitoring are are 2 active projects (1 under monitoring report has been of the indicator values, MONF of public comments on www.sponsible for this indicator were	some of them are currently apprade is completed) is (18 under construction, and ports have been disclosed, under construction, and 42 uppreports have been disclosed or construction and 1 under disclosed. RE has also made extra effording and 1 under disclosed. RE closed by June 2022.	on the EPF website but will d 38 under operation). 45 under operation). ed. operation). 6 environmental ort to disclose the EIAs of	
□Compliance monite	department's websibe migrated to PCE Hydropowenvironme Mining: the 66 environe Road: the compliance Though not counter investment projects The subprojects reserver, Custom Breakdown)	ite: www.dpcm.monre.gov.la/ (DM/MONRE website once the upper: there are 56 active projects ental compliance monitoring reserve are 56 active projects (14 upper) (14 upper) (15 cm) (1	some of them are currently upgrade is completed) is (18 under construction, and ports have been disclosed. Under construction, and 42 uppreports have been disclosed or construction and 1 under disclosed. RE has also made extra effect discounting the consequence of the construction and 1 under disclosed. RE has also made extra effect discounting the consequence of the co	on the EPF website but will d 38 under operation). 45 under operation). ed. operation). 6 environmental out to disclose the EIAs of ed on the MONRE website	
□Compliance monito (cumulative) (Numbe	department's websibe migrated to PCE Hydropowenvironme Mining: the 66 enviror Road: the compliance Though not counter investment projects The subprojects reserver, Custom Breakdown) Baseline	ite: www.dpcm.monre.gov.la/ (DM/MONRE website once the upper: there are 56 active projects ental compliance monitoring refere are 56 active projects (14 upper are 2 active projects (1 under are 3 active projects (1 un	some of them are currently apprade is completed) is (18 under construction, and ports have been disclosed. Under construction, and 42 uppers have been disclosed are construction and 1 under disclosed. RE has also made extra effect disclosed by June 2022. Impact Category 2 published Actual (Current)	on the EPF website but will d 38 under operation). 45 under operation). ed. operation). 6 environmental ont to disclose the EIAs of ed on the MONRE website	
□Compliance monito (cumulative) (Number Value Date □Compliance monito	department's websibe migrated to PCE Hydropowenvironme Mining: the 66 enviror Road: the compliance Though not counter investment projects The subprojects reserver, Custom Breakdown) Baseline 0.00	ite: www.dpcm.monre.gov.la/ (DM/MONRE website once the upper: there are 56 active projects ental compliance monitoring reserved are 56 active projects (14 upper) (14 upper) (15	some of them are currently apprade is completed) is (18 under construction, and ports have been disclosed. Under construction, and 42 uppers have been disclosed are construction and 1 under disclosed. RE has also made extra effecting the closed by June 2022. Impact Category 2 published Actual (Current) 45.00 25-May-2022	on the EPF website but will d 38 under operation). 45 under operation). ed. operation). 6 environmental out to disclose the EIAs of ed on the MONRE website End Target 40.00 30-Jun-2023	


2/27/2023 Page 4 of 13



Value	0.00	66.00	66.00	24.00
Date	30-Dec-2017	25-May-2022	25-May-2022	30-Jun-2023
Compliance monitoring (Number, Compliance)		egistered in environment impac	Category 2 published on th	ne MONRE website
	Baseline	Actual (Previous)	Actual (Current)	End Target
Value	0.00	6.00	6.00	7.00
		05 May 2000	05 May 2000	20 1 2022
	30-Dec-2017 quality report published on the	25-May-2022 he MONRE website (cumulativ	25-May-2022 e) (Number, Custom Breako	30-Jun-2023 lown)
□State of air and noise	quality report published on the	he MONRE website (cumulative	e) (Number, Custom Breako Actual (Current)	down) End Target
□State of air and noise	quality report published on the	he MONRE website (cumulativ	e) (Number, Custom Breako	down)
Value Date	e quality report published on the Baseline 0.00 30-Dec-2017 entory report published on the	he MONRE website (cumulative Actual (Previous) 18.00 25-Nov-2021 e MONRE website (cumulative)	Actual (Current) 18.00 25-Nov-2021 (Number, Custom Breakdo	down) End Target 7.00 30-Jun-2023
□State of air and noise Value Date	quality report published on the Baseline 0.00 30-Dec-2017	he MONRE website (cumulative Actual (Previous) 18.00 25-Nov-2021	Actual (Current) 18.00 25-Nov-2021	down) End Target 7.00 30-Jun-2023

Strengthen institutional	capacity			
►Score of functional of	capacity of EPF and key institution	ons implementing subprojects (Number, Custom)	
	Baseline	Actual (Previous)	Actual (Current)	End Target
Value	11.00	47.00	47.00	31.00
Date	31-Dec-2016	25-May-2022	08-Dec-2022	30-Jun-2023
Comments:	participating agenc	chieving the functional capacity ies or institutions) exceeds the e been closed, except for EPF	end of target.	
□Score of functional	capacity of Environment Protec	tion Fund (Number, Custom Br	eakdown)	
	Baseline	Actual (Previous)	Actual (Current)	End Target
Value	22.00	72.00	72.00	52.00
Date	31-Dec-2015	25-May-2022	25-May-2022	30-Jun-2023
□Score of functional	capacity of Department of Publ	ic Relation of the Prime Ministe	r Office (Number, Custom E	Breakdown)
	Baseline	Actual (Previous)	Actual (Current)	End Target

2/27/2023 Page 5 of 13




Value	11.00	33.00	33.00	34.00
Date	31-Dec-2015	31-Dec-2018	31-Dec-2018	30-Jun-2023
□Average of score Breakdown)	e of functional capacity of Facultie	s (NUOL FFS, FSS, FNS, FES	and FEB) (number) (annua	I) (Number, Custom
	Baseline	Actual (Previous)	Actual (Current)	End Target
Value	11.00	31.00	31.00	28.00
Date	31-Dec-2016	13-Nov-2020	13-Nov-2020	30-Jun-2023
Custom Breakdow	e of functional capacity of Protecte (n) Baseline	Actual (Previous)	Actual (Current)	End Target
Value	Baseline 11.00	Actual (Previous) 33.00	Actual (Current) 33.00	End Target 31.00
Date	31-Dec-2016	25-Nov-2021	25-Nov-2021	30-Jun-2023
			oumber) (onnuel) (Number	Custom Breakdown)
□Score of function	nal capacity of MAF DOF Protecte	d Area Management Division (i	number) (annuar) (Number,	,
□Score of function	nal capacity of MAF DOF Protecte Baseline	d Area Management Division (i Actual (Previous)	Actual (Current)	End Target
		,		,
□Score of function Value Date	Baseline	Actual (Previous)	Actual (Current)	End Target
Value Date	Baseline 10.00	Actual (Previous) 71.00 25-May-2022	Actual (Current) 71.00 25-May-2022	End Target 22.00 30-Jun-2023
Value Date	Baseline 10.00 31-Dec-2014	Actual (Previous) 71.00 25-May-2022	Actual (Current) 71.00 25-May-2022	End Target 22.00 30-Jun-2023
Value Date	Baseline 10.00 31-Dec-2014 nal capacity of National Academy	Actual (Previous) 71.00 25-May-2022 of Public Administration (NAPA	Actual (Current) 71.00 25-May-2022) (annual) (Number) (Numb	End Target 22.00 30-Jun-2023 er, Custom Breakdown)

Intermediate Results Indicators by Components

Protected area managem	nent system and biodiversity co	nservation		
► Score tracking the dev	velopment and management of	a NPA system (point) (cumulat	ive) (Number, Custom)	
	Baseline	Actual (Previous)	Actual (Current)	End Target
Value	0.00	92.00	100.00	90.00
Date	30-Dec-2014	25-May-2022	08-Dec-2022	30-Jun-2023
Comments:	* The NPA Optimiza	ds the target (EOP target is: 90 tion Report has been prepared has been developed (21 points)	(15 points);	

2/27/2023 Page 6 of 13



Comments:

Comments:

Second Lao Environment & Social Project (formerly Protected Area and Wildlife Project) (P128393)

- * All of 24 NPA fact sheets have been updated with village profil e data and infrastructure data (24
- Seven NPA Management Guidelines have been approved by MAF in February 2019 (7 points);
- * Two Decrees on National Park approved (10 points) by MAF. They are 1. Decree on Nakai-Nam Theun National Park establishment dated 15 February 2020; 2. Decree on Nam Et-Phou Loeuy National Park dated 15 February 2019);
- * Decree on the establishment of Hin Nam No National Park dated May 2020 (5 points).
- * SDA received Data on infrastructure projects in NPAs from CDE: 1) completed Eight Guidelines such on Establishment NPA Management Office: 2) Collaborative Management in National Protected 3) NPA Assessment Categories, 4) NPA Supervision by its Director, 5) Ecotourism, 6) Administration, 7) Forest Fire and 8) NPA regulations are approved by DOF in period of 2020 (8 addition points).
- * PAMD website was completed (7 points).
- * DOF completed the database for tracking investment in NPAs on the website (8 points) By the Dec 2022 mission, DOF has made significant achievements and obtained a total of 100 points

▶ Village organizations that meet the terms of Conservation Agreements, and as a result, receive grants for implementing their action plans (cumulative) (Number, Custom)

	Baseline	Actual (Previous)	Actual (Current)	End Target
Value	0.00	191.00	191.00	190.00
Date	30-Dec-2014	25-May-2022	08-Dec-2022	30-Jun-2023
	This indicator is achieved	(EOP target: 190)		

As of May 2022, 191 community conservation agreements have been signed and fully implemented in accordance with the CEF.

The activities were fully implemented and completed. The subprojects responsible for this indicator were closed by the end of Dec 2021

□Village organizations with at least 40% female participation (cumulative) (Number, Custom Breakdown)

	Baseline	Actual (Previous)	Actual (Current)	End Target
Value	0.00	184.00	184.00	160.00
Date	30-Dec-2014	25-May-2022	08-Dec-2022	30-Jun-2023

► Area within selected PAs where the status of selected wildlife population and threats are measured (annual) (Hectare(Ha), Custom)

	Baseline	Actual (Previous)	Actual (Current)	End Target
Value	242,000.00	643,678.00	643,678.00	634,000.00
Date	30-Dec-2016	25-May-2022	25-May-2022	30-Jun-2023

As of May 2022, the total area within selected PAs where the status of selected wildlife population and threats are measured is 643,678 ha exceeding the EOP target.

The subprojects responsible for this indicator were closed by the end of Dec 2021

► Area within selected PAs where the gross forest loss rate is measured (Hectare(Ha), Custom)

	Baseline	Actual (Previous)	Actual (Current)	End Target
Value	305,000.00	1,250,385.00	1,250,385.00	1,250,000.00
Date	30-Dec-2016	25-May-2022	25-May-2022	30-Jun-2023

2/27/2023 Page 7 of 13 Comments:

Comments:

Second Lao Environment & Social Project (formerly Protected Area and Wildlife Project) (P128393)

As of May 2022, 1,250,385 hectares of 9 PAs and 2 NPAs had been measured slightly exceeding the EOP target.

The measurement of forest loss (encroachment) has been undertaken at two levels under the LENS 2 protected area subprojects. At the protected area level, the measurement of forest loss is being undertaken annually (i.e. multiple times) in order that vulnerable portions of the protected areas may be identified, which can then assist the protected area management authorities to focus additional patrolling efforts to these threatened locations. A good example is the ongoing fragmentation in the northern part of Dong Na Tard Provincial Protected Area, Savannakhet Province. This information on encroachment is then utilized by PA managers at the field level. The main enforcement approach to monitor encroachment is through the "Smart Patrol System" together with a patrol database called, "SMART" (Spatial Monitoring And Reporting Tool). It aims to equip park rangers and managers with information and technology to better vulnerable portions of the protected areas, boost their morale, and instill a sense of pride in their duty. The ultimate purpose is to guarantee that species and the intrinsic value provide can survive. This patrolling system is an effective approach in well-managed protected areas to measure the location of encroachment, or forest loss.

DOF has completed the gross forest loss measurement training to 7 PAFOs. The subprojects responsible for this indicator were closed by the end of Dec 2021

► Wildlife crime cases detected by law enforcement officers of SDAs supported by the project (cumulative) (Number, Custom)

	Baseline	Actual (Previous)	Actual (Current)	End Target	
Value	188.00	5,593.00	5,593.00	3,100.00	
Date	30-Dec-2016	25-May-2022	25-May-2022	30-Jun-2023	
	The IR indicator exceeds the end target. As of May 2022, 5,593 cases have been reported by wildlife law				

enforcement agencies (DOFI and POFIs, Customs and Environmental Police).

The subprojects responsible for this indicator were closed by the end of June 2022.

Environmental management and pollution control


► Category 1 and Category 2 projects that are under design, construction or operation that have a valid Environmental Compliance Certificate (ECC) (cum.) (Percentage, Custom)

	Baseline	Actual (Previous)	Actual (Current)	End Target
Value	19.00	82.00	82.00	50.00
Date	30-Dec-2016	25-May-2022	08-Dec-2022	30-Jun-2023
Comments:	projects. Category 1 hydropower and 65%) Category 2 hydropower and 95%).	al number of Category 1 an , mining and road projects v	with ECC is 82, 301, and 70 with ECC is 93, 107 and 58	, , , ,

□ Category 1 hydropower projects with ECC (cumulative) (Percentage, Custom Breakdown)

	Baseline	Actual (Previous)	Actual (Current)	End Target
Value	35.00	75.00	75.00	50.00
Date	30-Dec-2016	25-May-2022	25-May-2022	30-Jun-2023

2/27/2023 Page 8 of 13



	Baseline	Actual (Previous)	Actual (Current)	End Target
Value		,		
Value	11.00	90.00	90.00	50.00
Date	30-Dec-2016	25-May-2022	25-May-2022	30-Jun-2023
□Category 1 road p	projects with ECC (cumulative) (P	ercentage, Custom Breakdown)	
	Baseline	Actual (Previous)	Actual (Current)	End Target
Value	0.00	65.00	65.00	50.00
Date	30-Dec-2016	25-May-2022	25-May-2022	30-Jun-2023
□Category 2 hydro	power projects with ECC (cumula	tive) (Percentage, Custom Bre	akdown)	
	Baseline	Actual (Previous)	Actual (Current)	End Target
Value	65.00	81.00	81.00	85.00
Date	30-Dec-2016	25-May-2022	25-May-2022	30-Jun-2023
□Category 2 minin	g projects with ECC (cumulative) Baseline	(Percentage, Custom Breakdov Actual (Previous)	wn) Actual (Current)	End Target
Value	10.00	79.00	79.00	50.00
Date	30-Dec-2016	25-May-2022	25-May-2022	30-Jun-2023
□Category 2 road a	and railway projects with ECC (cu	mulative) (Percentage, Custom	ı Breakdown)	
	Baseline	Actual (Previous)	Actual (Current)	End Target
Value	0.00	95.00	95.00	50.00
Date	30-Dec-2016	25-May-2022	25-May-2022	30-Jun-2023
	development of national, provinci g (point) (cumulative) (Number, C		ts and planning tools that in	tegrate environment into
	Baseline	Actual (Previous)	Actual (Current)	End Target
alue	0.00	80.00	80.00	90.00
ate	30-Dec-2017	25-May-2022	08-Dec-2022	30-Jun-2023
omments:	The IR indicator is	slightly off track:		
	finally promulgated	Growth Strategy has been dev by PM Office later in January 2	2019.	overnment on Nov. 2018 an

2/27/2023 Page 9 of 13



The 20 points remaining is 2 SEAs which are under development. The National Green Growth SEA is near completion (the final draft was reviewed, and a last consultation workshop was conducted in December 2022), completion of the Power Development Plan SEA remains a challenge. It is expected that the SEA will be approved by March and May 2023 respectively.

► Score tracking the design and ad	option of pollution manageme	ent instruments (point) (d	cumulative) (Number, Custom)

	Baseline	Actual (Previous)	Actual (Current)	End Target
Value	0.00	80.00	80.00	80.00
Date	30-Dec-2017	25-May-2022	08-Dec-2022	30-Jun-2023
Comments:	The Pollution Prevention Decision on Waste and H Development of the 2030 the advice of MONRE lea	Environmental Standard was and Control Regulation was lazardous Chemical Manage Vision and 10 Years Strategaders that the MONRE vision er, the Action Plan 2022-202	approved in April 2021. ement Regulation was app gy on National Pollution C n 2030 and strategy 2016-	proved in August 2021. Control was cancelled due to 2025 already covered the

Institutional capacity enhancement and sustainable financing development

► Staff of SDA and SDA partner institutions that received formal short courses or participate in study tours under the project (cumulative) (Number, Custom)

			1 1 (0 000)	
Date	30-Dec-2015	25-May-2022	08-Dec-2022	30-Jun-2023
Value	0.00	16,236.00	16,246.00	3,000.00
	Baseline	Actual (Previous)	Actual (Current)	End Target

The indicator is on track: the annual target has been exceeded (3,000).

Comments:

MONRE sub-projects were recommended by the former Minister not to hire consultants. Therefore, they allocated their budgets to other activities including trainings. The trainings have been extended to every province (original plan was 7 priority provinces). The percentage trainees who are female (27%) exceeds the original target (20%).

□ Female staff (cumulative) (Number, Custom Breakdown)

	Baseline	Actual (Previous)	Actual (Current)	End Target
Value	0.00	4,388.00	4,405.00	600.00
Date	30-Dec-2015	25-May-2022	08-Dec-2022	30-Jun-2023

► Financing mobilized by EPF each year from (a) public sources and (b) private sources (annual) (Amount(USD), Custom)

	Baseline	Actual (Previous)	Actual (Current)	End Target
Value	800,000.00	948,592.00	948,592.00	1,600,000.00
Date	30-Dec-2014	30-Jun-2022	30-Jun-2022	30-Jun-2023
Comments:		o-date and therefore fluctuate ack to be achieved in the curre	•	t was achieved in

2/27/2023 Page 10 of 13

A total of \$1.555.644 was received in 2021.

In 2022, as of June 2022, \$948,592 has been received which was about the same amount that they received in 2021 so they are on track to receive 1.6 million in 2022.

Past achievements include:

- 1.55m in 2020 (target was 1.6m)
- 2.14m in 2019 (target was 1.5m)
- 1.6m in 2018 (target was 1.3m)
- 1.02m in 2017 (target was 1.1m)
- 1.02m in 2016 (target was 0.85m)
- 1.12m in 2015 (target was 0.8m)

This indicator measures the capacity of EPF to raise or tapping fund for implementation of its priorities related to natural resource and environmental management. Since 2014, EPF capacity has been increasing and could raise more fund than anticipated except for the year 2020 and 2021 which is about \$45k short.

The public fund comprises the bank interest from EPF endowment (\$5.5M) and a small interest from loan subprojects (about \$1,000-2,200 per 6 months). EPF Board approved to increase the endowment fund by another \$1M in 2021

Based on existing concession agreements (CA) of 19 hydropower projects, it is expected that a total contribution of about \$6.0M can be expected from 20 hydropower projects during 2020-2025 (\$0.1M per year). EPFO has also making efforts to secure additional funds from other funding sources both within Lao PDR and global funding sources.

□Funds from public sources (annual) (Amount(USD), Custom Breakdown)

	Baseline	Actual (Previous)	Actual (Current)	End Target
Value	350,000.00	188,245.00	188,245.00	700,000.00
Date	30-Dec-2014	30-Jun-2022	30-Jun-2022	30-Jun-2023

□ Funds from private sources (annual) (Amount(USD), Custom Breakdown)

	Baseline	Actual (Previous)	Actual (Current)	End Target
Value	450,000.00	760,347.00	760,347.00	900,000.00
Date	30-Dec-2014	30-Jun-2022	30-Jun-2022	30-Jun-2023

Performance-Based Conditions

Data on Financial Performance

Disbursements (by loan)

Project	Loan/Credit/TF	Status	Currency	Original	Revised	Cancelled	Disbursed	Undisbursed	% Disbursed
P128393	IDA-53830	Effective	USD	12.50	12.50	0.00	11.50	0.00	100%

2/27/2023 Page 11 of 13

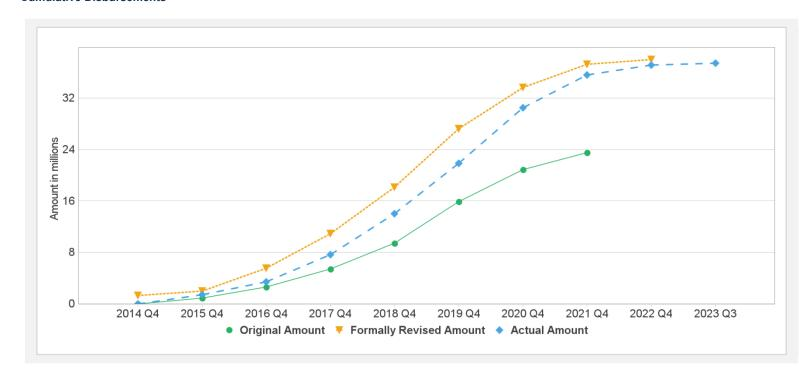


P128393	IDA-56200	Effective	USD	15.00	15.00	0.00	14.91	0.00	100%
P128393	IDA-H9150	Effective	USD	4.50	4.50	0.00	4.23	0.00	100%
P128393	TF-16619	Effective	USD	6.83	6.83	0.00	6.83	0.00	100%

Key Dates (by loan)

Project	Loan/Credit/TF	Status	Approval Date	Signing Date	Effectiveness Date	Orig. Closing Date	Rev. Closing Date
P128393	IDA-53830	Effective	02-Apr-2014	14-May-2014	04-Jul-2014	30-Jun-2021	30-Jun-2023
P128393	IDA-56200	Effective	29-Apr-2015	04-Jun-2015	01-Oct-2015	30-Jun-2021	30-Jun-2023
P128393	IDA-H9150	Effective	02-Apr-2014	14-May-2014	04-Jul-2014	30-Jun-2021	30-Jun-2023
P128393	TF-16619	Effective	14-May-2014	14-May-2014	04-Jul-2014	30-Jun-2021	30-Jun-2023

Cumulative Disbursements



Restructuring History

Level Approved on 08-Feb-2018 ,Level 2 Approved on 14-Feb-2018 ,Level 2 Approved on 28-Aug-2020 ,Level 2 Approved on 21-Mar-2022 ,Level 2 Approved on 23-Dec-2022

Related Project(s)

2/27/2023 Page 12 of 13

Implementation Status & Results Report

Second Lao Environment & Social Project (formerly Protected Area and Wildlife Project) (P128393)

P128392-Second Lao Environment & Social Project (formaly Protected Area and Wildlife) ,P152066-Second Lao Environment and Social Project (Additional Financing to the Protected Area and Wildlife Project)

2/27/2023 Page 13 of 13